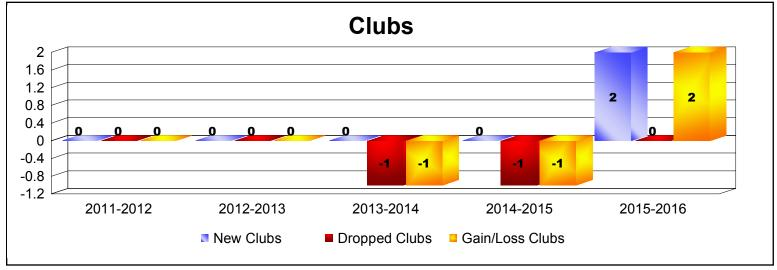
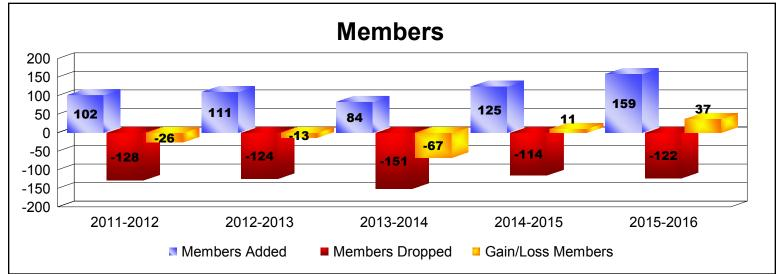
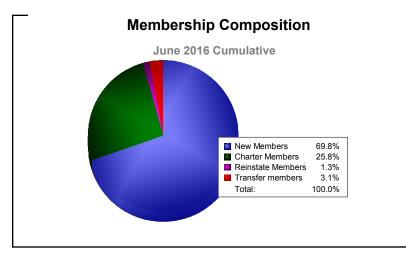
District 11 D2

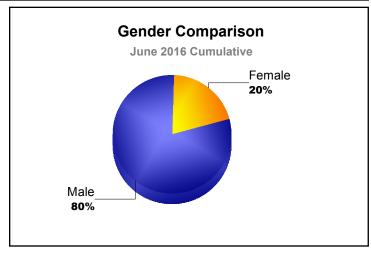
As of June 2016 Cumulative

Year	New Clubs	Dropped Clubs	Gain/ Loss Clubs	New Members	Charter Members	Reinstate Members	Transfer Members	Total Member Added	Total Members Dropped	Gain/ Loss Members
2011-2012	0	0	0	89	0	6	7	102	-128	-26
2012-2013	0	0	0	106	1	3	1	111	-124	-13
2013-2014	0	-1	-1	75	0	4	5	84	-151	-67
2014-2015	0	-1	-1	105	1	5	14	125	-114	11
2015-2016	2	0	2	111	41	2	5	159	-122	37
Average	0	0	0	97	9	4	6	116	-128	-12









MBR0065 Page 1 of 1 9/15/2016 10:41:14AM